

Catalog #:

Project:

Type: Date:

Notes:

1" Acrobat Shallow Plenum LED Pinhole Downlight

# IC/CP Shallow Plenum Housing

Round or Square / Trimmed or Trimless



| Wattage CCT |       | Delivered Lumens | Efficacy |  |
|-------------|-------|------------------|----------|--|
| 10W         | 3000K | 781lm            | 78lpw    |  |

Lumens will vary depending on CCT, optic & lens option

#### Description

- Acrobat Air Tight IC/Chicago Plenum downlight delivers up to 781lm through a 1" aperture with four optical distributions. Delivered lumens are maintained in different ceiling thicknesses.
- Driver and LED are serviceable from below ceiling, access to branch circuit requires above ceiling access

## Field Replaceable LED Light Engine

- 10W LED with 2 SDCM binning
- 2700K, 3000K, 3500K, or 4000K at 90 CRI
- Field replaceable optics available in spot, narrow, flood, or wide flood
- 50,000 hours at 70% lumen maintenance (L70)

### **Field Replaceable Dimming Driver**

- Power factor > 0.9, 50/60Hz
- 120-277V input
- 0-10V Dimming
- TRIAC & ELV dimming (120V only)
- Complies with IEEEC62.41 surge protection

#### Housing

18 gauge galvanized steel housing and junction box with 1/2" trade size knockouts. Includes universal butterfly brackets to accommodate C-Channel, adjustable bar hangers, and EMT. C-Channel is recommended for T-bar ceilings and must be ordered separately. Adjustable wood joist bar hangers are included.

#### Ceiling Thickness

- Standard collar accommodates 1/2" to 5/8" ceiling thickness.
- Extended collar accommodates 1/2" to 1-1/4" ceiling thickness.
- Ultra long collar accommodates 1/2" to 2" ceiling thickness.
- See line drawing for minimum plenum depth requirements.

#### Accessories

Accommodates up to two media accessories with frosted, solite, clear, and linear spread medias. Accommodates one media when hex louver is selected. Media holder accessory required to fit media.

#### **Shower Trim**

Optional frosted, solite, or clear shower trim available. Suitable for wet location installations.

#### **Reflector Options**

- Round reflectors available in 4 different powder coated and specular finishes.
- Square reflectors available in 4 different powder coated finishes.

# Flange Options

- Round and Square flanges available in 4 different powder coated finishes
- Flanged or trim less options

#### **Emergency**

Remote emergency battery backup system available

#### Listing/Warranty

- · Five (5) year limited warranty
- UL listed to US and Canadian standards for damp locations
- UL listed to US and Canadian standards for wet locations when shower trim is installed
- · Meets ASTM E283 standards
- Meets CEC Title 24 JA8 High Efficacy LED requirements
- Can be used to comply with 2016 Title 24 Part 6 high efficacy LED light source requirements
- CCEA approved Chicago rated







#### Housing Order Matrix (Example: A1-SP10S2730-R00)

| Type             | Wattage         | Driver  | CCT / CRI  | Optic                           | Aperture                  | Collar Shape                           | Rev | Ceiling Thickness                                    | Hanger Bar  |
|------------------|-----------------|---|--|---------------------------------|---------------------------|--|-----|--|---|
| A1-SP<br>(IC/CP) | <b>10</b> (10W) | S¹2 (ERP, Universal Dim,<br>Triac/ELV/0-10V 1% 120-277V)  SR1 (Remote ERP, Universal Dim,<br>Triac/ELV/0-10V 1% 120-277V) | 27 (2700K / 90 CRI)<br>30 (3000K / 90 CRI)<br>35 (3500K / 90 CRI)<br>40 (4000K / 90 CRI) | 30 (Narrow Flood)<br>50 (Flood) | -R (Round)<br>-S (Square) | (blank) (Flanged) <b>TL</b> (Trimless) | 00  | (blank) (Up to 5/8") -1 (Up to 1-1/4") -2 (Up to 2") | (blank)<br>(Standard)<br>-LCB-24<br>(24" C-Channel)<br>-LCB-48<br>(48" C-Channel) |

<sup>1.</sup> Forward and reverse phase dimming at 120V only

#### Trim Order Matrix (Example: A1-3RWH-WH-NL-00)

| Trim | Aperture                | Reflector Finish                                      | Flange Finish  | Optional Shower Trim  | Rev |
|------|-------------------------|---|--|---|-----|
| A1-3 | R (Round)<br>S (Square) | WH (White) BL (Black) SA (Satin Aluminum) BZ (Bronze) | (blank) (Trimless)  -WH (White)  -BL (Black)  -SA (Satin Aluminum)  -BZ (Bronze) | -NL (No Lens - damp location) -FR (Frosted - wet location) -MP (Solite - wet location) -CL (Clear - wet location) | -00 |

#### Accessories (Note: Media holder required)

| A1-MHLDR | (Media Holder- required) |
|----------|--------------------------|
| A1-HEX   | (Hex Louver)             |
| A1-FR    | (Frosted Lens)           |
| A1-MP    | (Solite Lens)            |
| A1-CL    | (Clear Lens)             |
| A1-LS    | (Linear Spread Lens)     |

#### **Optics**

A1-10-OPTIC (10° Spot)
A1-30-OPTIC (30° Narrow Flood)
A1-50-OPTIC (50° Flood)
A1-80-OPTIC (80° Wide Flood)

# **Emergency Battery Backup**

EM-1000 (25W LED Remote Inverter)
EM-1002 (10W LED Remote Emergency Driver)
EM-1003 (35W LED Remote Inverter)
EM-1004 (50W LED Remote Inverter)

Spec-00061 Revised 10/24/2022



<sup>2.</sup> Driver is accessible from below ceiling

# 1" Acrobat Shallow Plenum LED Pinhole Downlight

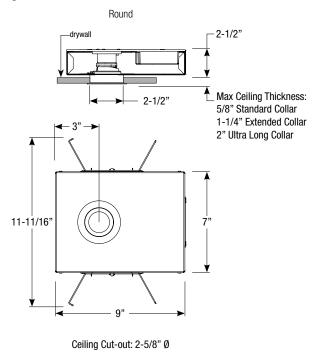
# IC/CP Shallow Plenum Housing

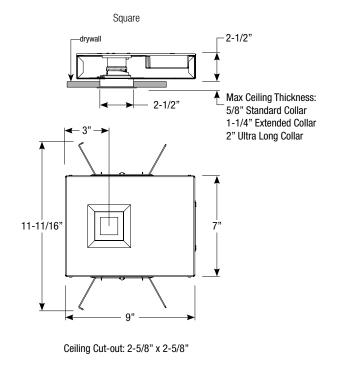
Round or Square / Trimmed or Trimless

Catalog #: Type:
Project: Date:

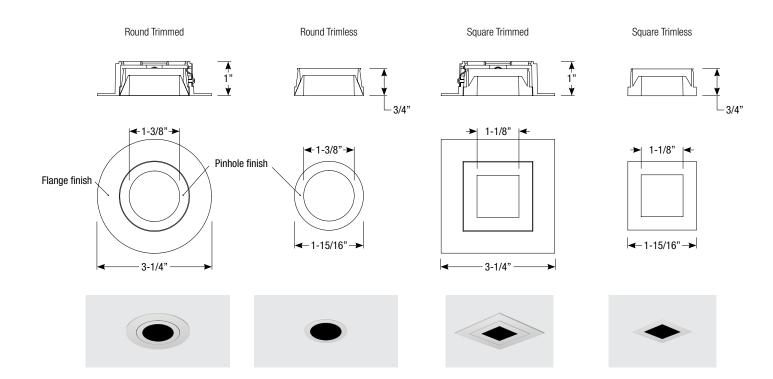
Notes:

# **Housing Dimensions**





## **Trim Dimensions**



Spec-00061 Revised 10/24/2022

